

Two Halves Make a Whole

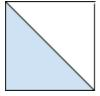
Sarah Barnett, Little Foot Quilt Shoppe, www.littlefoot.net

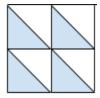
Materials Needed

- 21 different 10" squares of light fabric
- 21 different 10" squares of dark fabric
- Cake Mix Recipe #1 from Moda
- Boxy log cabin blocks Assorted lights and darks. Each block requires a 2 1/2" center square and a contrasting strip that measures 2 1/2" x 20".
- Border #1 1/2 yard background/light Cut into 2 ½" strips
- Border #2 5/8 yard background/light Cut into 2 1/2" strips
- Border #3 1 yard (I used a dark, floral print) Cut 4" strips
- Binding 5/8 yard

Cake Mix Blocks

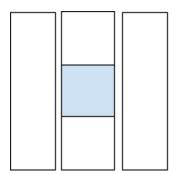
Following instructions on Cake Mix Recipe paper, make 21 of the pages. Assemble them into blocks like this: You will have 21 of each. Blocks should measure 8 ½" square.

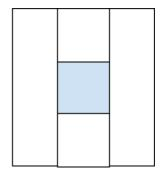




Boxy Log Cabin Blocks

Each Boxy Log Cabin requires a center square which measures 2 ½". You will make 21 with dark centers and 21 with light centers. The outer round of the block requires 4 pieces - (2) 2 ½" squares and (2) 2 ½" x 6 ½" rectangles. On the blocks with light centers, the outer round is dark. On the blocks with dark centers, the outer round is light. Blocks should measure 6 ½" square.





Piecing Quilt Together

See Diagram on next page for quilt top assembly.

***Don't be jealous of my computer skills when you see the diagram



